



12(11): 676-684, 2022; Article no.IJECC.88697 ISSN: 2581-8627 (Past name: British Journal of Environment & Climate Change, Past ISSN: 2231–4784)

Performance of Gluconate and Lactate Based Formulations on Plant Growth and Yield Attributes in Maize (*Zea mays* L.)

B. Prasanna Kumar^{a*}, B. Gouthami^b, B. Joseph^b, A. Raja Reddy^b, N. Sreerama Reddy^a, G. Prathiksha^b, N. Lavanya^b, N. Ramohan^b and D. S. Sparjanbabu^a

^a Division of Research and Development, Sahasra Crop Science Pvt. Ltd., Hyderabad – 500070, India. ^b Department of Agronomy, School of Agricultural Sciences, Malla Reddy University, Hyderabad – 500043, India.

Authors' contributions

This work was carried out in collaboration among all authors. All authors read and approved the final manuscript.

Article Information

DOI: 10.9734/IJECC/2022/v12i1131020

Open Peer Review History:

This journal follows the Advanced Open Peer Review policy. Identity of the Reviewers, Editor(s) and additional Reviewers, peer review comments, different versions of the manuscript, comments of the editors, etc are available here: https://www.sdiarticle5.com/review-history/88697

Original Research Article

Received 08 May 2022 Accepted 17 July 2022 Published 23 July 2022

ABSTRACT

Aim: To check the efficacy of gluconate and lactate based formulations on plant growth and yield characteristics of maize.

Place and Duration of Study: School of Agricultural Sciences, Malla Reddy University, Hyderabad, spring 2021.

Methodology: The experiment was laid-out in Randomized Block Design (RBD), with Maize hybrid (DHM-117) spacing adopted (60 x 20 cm) with 4 replications. The treatments *viz*; T₁: Control (No fertilizer), T₂:100% RDF, T₃: 75% RDF + 25% Sahasra Organic Formulations (SOF), T₄:50% RDF + 50% SOF, T₅: 25% RDF + 75% SOF, T₆: 100% SOF. The RDF (N:72-80; P:24; K:20 kg/acre).

Results: The yield attributes were recorded intermittently and maximum grain yield (7,649.8 kg ha⁻¹) and Stover yield (8,859.87 kg ha⁻¹) were recorded with T₂ (100% RDF), followed by T₃ (75% RDF + 25% Sahasra Organic Formulations). Similarly gross returns (₹ 123606.5 ha⁻¹), net returns (₹ 87116.49 ha⁻¹) and B: C (3.4) ratio was also recorded highest in T₂ followed by T₃ (75% RDF + 25% SOF), while the lowest were recorded with T₁ (control).

Conclusion: Adoption of gluconate and lactate based formulations enhanced soil fertility, soil organic carbon and yield in Maize crop. The study concluded that the integrated approach *i.e.*, T_3

(75% RDF + 25% SOF) has realized the highest net returns (₹ 82466.8 ha⁻¹) and B: C ratio (3.4) in comparison to the 100% RDF treatment thus reducing the cost of fertilizers and benefiting the net returns to the farmers.

Keywords: Gluconate; lactate; innovative technologies; soil fertility; net returns.

1. INTRODUCTION

Maize is grown almost all over the world in different agro-climatic conditions and different seasons. It is the third most important food crop next to rice and wheat. It is also known as the miracle crop or queen of cereals due to its high productivity potential among the cereal crops of the Graminaceae family. In India, maize is not only grown for food and fodder but also several industrial uses and acquired a dominant role in the farming sector and macro-economy of the Asian region [1]. Furthermore, one of the most critical elements influencina maize crop development and yield productivity is fertilizer management [2]. The current NPK fertilizer consumption ratio is 10: 2.9: 1 against the optimal ratio of 4: 2: 1 [3]. Maize area and production have steadily increased in India during the past two decades and it is cultivated in an area of 9.2 M ha with an average production of 28.7 Mt and productivity of 3115 kg ha⁻¹. This non-judicious nutrient application by farmers causes multinutrient deficiencies. In this context, the smart use of integrated nutrient management and use of organic formulations is one of the greatest options for ensuring long-term crop productivity, while maintaining soil fertility in maize and other cereal-based cropping systems. This ultimately improves crop yield [4]. Cultivation of maize in the spring season is a common practice in Peninsular India (Telangana, Andhra Pradesh, Karnataka and Tamil Nadu) as well as in North Eastern plains, where the winter remains frost free and the temperature does not fall below 12°C [5].

1.1 Gluconic Acid Based Formulations

Among various organic acids, gluconic acid seems to be the major mechanism of phosphate solubilization by gram negative bacteria [6]. Gluconic acid is produced by the oxidative metabolism of glucose dehydrogenase enzyme through microbial fermentation with different types of *Aspergillus niger* strains [7].

1.2 Lactic Acid Based Formulations

Different strains of *Lactobacillus* are used for Lactic acid production. Lactic acid bacteria have

also been used for the treatment of animal manures, farm yard manure and sewage for odor abatement and as an inoculant to accelerate the composting of organic wastes [8].

1.3 Amino Acids Based Formulations

The chelating ability of amino acids has been used in fertilizers for agriculture to facilitate the delivery of minerals to plants to correct mineral deficiencies, such as iron chlorosis and other nutrient deficiencies. These fertilizers are also used to prevent deficiencies from occurring and improve the overall health of the plants. Amino acids can be extracted from marine algae like seaweeds (*Ascophyllum nodosum*), plants like soybean, maize gluten, protein cake from vegetable oil industries and animal proteins [9].

1.4 Protein Lacto Gluconate Nutrients

Several organic carbon (OC) rich formulations tailored with amino acids, gluconic and lactic acids blended with elemental Nitrogen (N). phosphorous (P), potassium (K), sulfur (S), calcium (Ca), magnesium (Mg), boron (B), copper (Cu), iron (Fe), molybdenum (Mo), manganese (Mn) etc., were produced from research & development based biotech industries. These formulations were proved through bio-efficacy studies by several national and international agriculture universities and research laboratories on various crop systems and environmental conditions [10].

2. MATERIALS AND METHODS

2.1 Preamble

The experiment will be conducted to study the efficacy of integrated usage of the recommended dose of fertilizers (N:72-80; P:24 K:20 kg/acre) and Lactate, Gluconate based organic formulations on Maize. The study will focus on growth and development in terms of plant growth and yield attributes.

2.2 Location

The experimental site Malla Reddy University is situated in Southern Telangana Agro Climatic

Zone at longitude - 78° 46' 22.69" E (78.772971), latitude - 17° 21' 9.86" N (17.352743) with an altitude of 547 meters above Mean Sea Level (Fig. 1).

2.3 Crop and Variety

Maize variety, DHM-117 a short duration high yielding genotype suitable for *kharif* and *rabi* seasons was used for the field experiment.

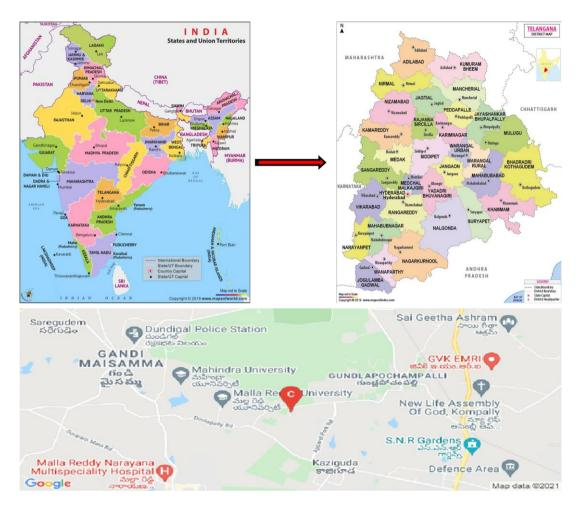


Fig. 1. Current location map of the field experiment

2.4 Experimental Details

S.No.	Particulars	Details
1.	Year of Experiment	2021-22
2.	Crop	Maize
3.	No. of Treatments	6
4.	No. of Replications	4
5.	Spacing	60×20 cm
6.	Experimental Design	Randomized Block Design
7.	Season	spring -2021
8.	Variety	DHM-117
9.	Location	Malla Reddy University, Telangana

Treatments Details: T₁: Control (No fertilizer); T₂: 100% RDF; T₃: 75% RDF + 25% Sahasra Organic Formulations; T₄: 50% RDF + 50% Sahasra Organic Formulations; T₅: 25% RDF + 75% Sahasra Organic Formulations; T₆: 100% Sahasra Organic Formulations; Recommended Dose of Fertilizer (kg/acre) N: 72-80; P: 24; K: 20

2.5 Sahasra Organic Products

Sahasra organic products i.e., Organic manure, Sage, Nutri and Poshak were formulated and supplied by Sahasra crop science, Hyderabad for testing the efficacy of the products for improving the soil health and yield.

Crop raised as per recommended package of practices of the University. All the recommended agronomic practices are uniformly followed for all treatments viz; hoeing, intercultural operations, weedicides application and irrigations. The soil chemical characteristics, microbial physico characteristics, plant growth parameters, yield attributes and post harvest parameters [10]. For data recording five sample plants and cobs were identified randomly collected and stacked separately for sun drvina and various observations for treatment evaluation were recorded as per the experimental design. The data were statistically analyzed by standard tools for interpretation of the results. Data recorded from the experimental identified plants in each sub-plot were randomly selected and taken the average weight of all the cobs weight per plant⁻¹, no.of cobs per plant, cob length (cm), cob girth (cm), No. of kernels cob⁻¹, grain (kg ha⁻¹) and stover yield (kg ha⁻¹).

2.6 Grain Yield

The grain yield was noted by weighing the grains shelled from the cobs obtained from the central four rows of each sub-plot and converting it into kg ha⁻¹.

2.7 Biological Yield

It was recorded by weighing the sun dried plants along with ears obtained from central four rows of each sub-plot. The biological yield thus obtained in each sub-plot was converted into kg ha⁻¹.

2.8 Harvest Index (%)

HI (%) = Grain yield/Biological yield x 100 [11]

2.9 Statistical Analysis

The data obtained from the field experiment was subjected to statistical analysis. Wherever the treatments difference were significant, Critical differences were worked out at a 0.05 per cent probability level and the values were furnished [12]. The treatment differences that were not significant at five per cent were denoted as "NS". A brief interpretation of the results was given at the end of each parameter.

3. RESULTS AND DISCUSSION

3.1 Plant Height (cm)

It is evident from (Table 3 and Fig. 2) that the increased plant height among all the treatments in the 6th leaf stage was observed in T₂ (100% RDF) 45.8 cm, T₃ (75% RDF + 25% Sahasra Organic Formulations) 172.2 cm on silking stage, T₂ (100% RDF) 108.4 cm on dough stage and in T₃ (75% RDF + 25% Sahasra Organic Formulations) 185.6 cm at maturity stage.

3.2 Number of Cobs Per Plant

It is clear from (Table 4.) that the cob-bearing capacity is one of the most important crops yield components. More or less cobs, it is the genetic character of any cultivar but some improvement can be expected owing to agronomic manipulations. The number of cobs per plant was not affected significantly by different treatment combinations. The highest number of cobs per plant was observed with the recommended dose of fertilizer treatment (T_2).

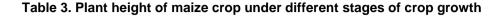
S.No.	Crop	Product	Dosage	Time of Application	Spraying Intervals
1. Maiz	Maize	Organic Manure	50 kg/acre	Basal Dose (Before sowing)	Single Dose
		Sage	3 ml/lit	20, 40, 60 DAS	Three Sprays
		Poshak	3 ml/lit	30 & 40 DAS	Two Sprays
		Nutri	2 ml/lit	20 & 40 DAS	Two Sprays
		*Cora	agen 10 DAS (for	fall armv warm)	·

 Table 2. Details of sahasra organic formulations

Note: Organic Manure (50 kg/acre as Basal Application); Sage (3 ml/lit at 20-40-60 DAS); Nutri (2 ml/lit at 20 & 40 DAS); Poshak (3 ml/lit at 30 & 40 DAS); If micronutrient deficiency observed on leaves additional spray can be given

Spraying Schedule: 20, 40 & 60 Days After Sowing

Plant height (cm)	6 th Leaf	Silk stage	Dough stage	Maturity
T ₁	34.1	130.8	82.4	142.6
T ₂	45.8	171.1	108.4	178.1
T ₃	42.6	172.2	107.4	185.6
T_4	40.3	160.1	100.2	165.4
T ₅	38.1	143.9	91.0	158.1
T ₆	37.7	138.9	88.3	149.8
C.D.	1.755	6.850	5.286	17.476
SE(m)	0.577	2.252	1.738	5.475
SE(d)	0.816	3.185	2.458	7.743
C.V.	2.904	2.947	2.171	5.675



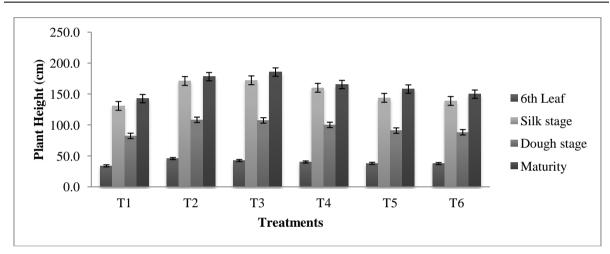


Fig. 2. Plant height of maize crop under different stages of crop growth

3.3 Cob Length (cm)

As mentioned in (Table 4) that the highest cob length (20.7 cm) was recorded with T_3 (75% RDF + 25% SOF) followed by T_2 (100% RDF) *i.e* 19.8 cm, while the least cob length has been recorded in T_1 control (16.5 cm) treatment. An increase in cob length might be due to adequate and uniform availability of nutrients during the crop growth which resulted in enhancement of the yield attributes Pathak et al. [13] also observed similar results.

3.4 Cob Girth (cm)

It is evident from (Table 4) that the maximum cob girth (14.5 cm) was recorded with T_2 (100% RDF) followed by T_3 (75% RDF + 25% SOF) *i.e* 14.3 cm, while the least cob girth (11.7 cm) was recorded with T_1 (control).

3.5 Cob Weight (g)

The highest cob weight (180.6 g) was recorded with T_3 (75% RDF + 25% SOF) followed by T_2

(100% RDF) (175.9), while the lowest cob weight (128.3 g) was noted with T_1 (control).

3.6 Number of Kernels Cob⁻¹

The highest number of kernels per cob (554.6) was recorded with T_3 (75% RDF + 25% SOF) followed by T_2 (100% RDF) (550.7), while the lowest number of kernels per cob (457.4) was recorded with T_1 (control).

3.7 Grain Yield (kg ha⁻¹)

Significantly higher grain yield (7649.8 kg ha⁻¹) was recorded with T_2 (100% RDF) which was statistically on par with T_3 (75% RDF + 25% SOF) (*i.e* 7241.3 kg ha⁻¹), followed by T_4 which recorded 7,019.9 kg ha⁻¹ grain yield closely followed by T_5 and T_6 (6,763.6 and 6,179.1 kg ha⁻¹ respectively), while significantly lower grain yield (4808.2 kg ha⁻¹) was recorded with T_1 (control). The maximum grain yield might be attributed due to the combined effect of fertilizer along with organic formulations which escalated the availability of nutrients and transport of major

nutrients like N. P and K which also resulted in increased plant height, no.of leaves and leaf area which in turn lead to increased production and yield translocation of photosynthates and attributes like cob length (cm), cob girth (cm), number of rows cob⁻¹, cob weight (g), grain weight (g). The results are in a similar trend to the results of an increase in stover yield due to fertigation of microbes as reported bv Abdelhamid et al. [14], Baral and Adhikari [15] and Meena et al. [16]. Sonawane et al. [17] also reported better grain and dry fodder yield with combined application of nutrients due to improvement in yield parameters of maize crops. Application of organic manures because of combination with inorganic fertilizers not only enhanced the nutrient supply for higher grain yield but also alters the soil physical and chemical properties which favor better crop growth and yield [18].

3.8 Stover Yield (kg ha⁻¹)

Significantly higher stover yield (8859.8 kg ha⁻¹) was recorded with T_2 (100% RDF) which was statistically on par with T_3 (75% RDF + 25% SOF) which is (8850.6 kg ha⁻¹), followed by T_4 , T_5 , T_6 respectively (*i.e* 8394.9, 8252.7, 8049.3 kg ha⁻¹), while the lowest stover yield (7835.6 kg ha⁻¹) was recorded with T_1 (control). The increase in stover yield might be due to the combined effect of fertilizer along with organic formulations which enhanced the availability of nutrients like N, P and K, which increased plant biometric observations such as plant height, the number of leaves and leaf area which in turn lead to higher

production and translocation of photosynthates and more dry matter production plant⁻¹. The results are in a similar trend were the increase of stover yield due to fertigation of microbes as reported by Abdelhamid et al. [14] through fertigation, by seed inoculation in maize by Baral and Adhikari [15] and Meena et al. [16]. Manjhi et al. [19] reported the maximum grain and stover yield under integrated treatment. Karki et al. [20] also recorded similar results in respect of grain and stover yield of maize.

3.9 Test Weight (g)

The highest test weight (31.8 g) was observed with T₃ (75% RDF + 25% SOF) which was on par with T₂ (100% RDF) (*i.e* 31.5 g) followed by T₄, T₅ and T₆ respectively (*i.e* 30.4, 30.4, 30.2 g), while the lowest test weight (29.1 g) was recorded with T₁ (control). Due to the application of organic formulations plants received maximum nutrients throughout their growth period and nourished sufficiently, which resulted in a maximum 100 kernel weight. Similar findings of more grain weight with imposing integrated treatment in Maize crop was reported by Cheema et al. [21].

3.10 Harvest Index (%)

A significantly more harvest index (46.34) was noted with T₂ (100% RDF) followed by T₃ (75% RDF + 25% SOF which is (45.54), while the lowest harvest index (38.03) was observed with T₁ (control).

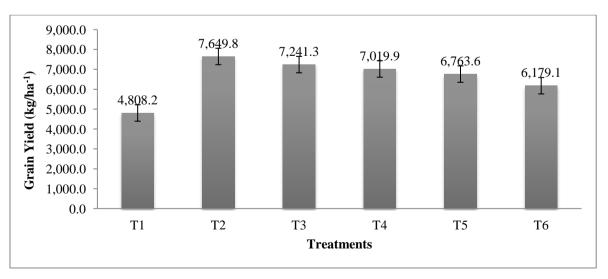


Fig. 3. Grain yield of maize as influenced by different doses of fertilizers and sahasra organic formulations

Treatments	No.of Cobs/ plant	Cob length (cm)	Cob girth (cm)	Cob weight (g)	No. of Kernels/Cob	Grain yield (kg ha ⁻¹)	Stover yield (kg ha ⁻¹)	Test weight (g)	Harvest Index (%)
T ₁	9.6	16.5	11.7	128.3	457.4	4,808.2	7,835.60	29.1	38.03
T ₂	11.9	19.8	14.5	175.9	550.7	7,649.8	8,859.87	31.5	46.34
T_3	11.8	20.7	14.3	180.6	554.6	7,241.3	8,850.63	31.8	45.00
T ₄	10.4	18.8	13.9	167.6	526.3	7,019.9	8,394.90	30.4	45.54
T ₅	10.2	18.0	13.2	157.3	509.1	6,763.6	8,252.73	30.4	45.04
T ₆	10.4	16.9	12.1	142.2	494.2	6,179.1	8,049.30	30.2	43.43
SE.m+	0.388	0.305	0.186	2.457	7.546	136.68	31.179	0.395	1.172
CD (P=0.05)	1.238	0.975	0.593	7.842	24.085	415.75	99.515	1.260	3.741

Table 4. Yield attributes of maize (Zea mays L.) as influenced by different doses of fertilizers and Sahasra Organic formulations.

*T*₁: Control (No fertilizer), *T*₂: 100% RDF, *T*₃: 75% RDF + 25% Sahasra Organic Formulations, *T*₄: 50% RDF + 50% Sahasra Organic Formulations, *T*₅: 25% RDF + 75% Sahasra Organic Formulations, *T*₆: 100% Sahasra Organic Formulations. Recommended Dose of Fertilizer (kg/acre) N: 72-80; P: 24 K: 20

Treatment	Gross returns	Net returns	B:C	
T ₁	79958.975	51308.98	2.8	
T ₂	123606.491	87116.49	3.4	
$\overline{T_3}$	117469.759	82466.76	3.4	
T ₄	113693.399	79477.40	3.3	
T ₅	109706.733	76627.73	3.3	
T ₆	100736.175	68811.18	3.2	

Table 5. Economics of maize (*Zea mays* L.) as influenced by different doses of fertilizers and Sahasra organic formulations

Grain cost Rs 15 /kg; Stover cost = Rs 1/kg

From this study, application of integrated application of (75% RDF + 25% Sahasra Organic Formulations) was found to be on par with the 100% recommended dose of fertilizer was recorded with the highest grain yield (7649.8 kg ha⁻¹) and stover yield (8859.8 kg ha⁻¹), gross returns (₹ 123606.5 ha⁻¹), net returns (₹ 87116.49 ha⁻¹) with B: C ratio 3.4. and economical with the highest net returns (₹ 82466.8 ha⁻¹) and B: C ratio (3.4) in both the treatments as mentioned in Table 5.

4. CONCLUSION

From this study, it can be concluded that the application of recommended dosages of chemical fertilizers in combination with Sahasra organic nutrients (75% RDF + 25% Sahasra Organic Formulations) recorded higher yields. In addition to this, the application of Sahasra organic nutrients enhances soil health by reducing the cost of cultivation to the farmers in respect of total nitrogen, phosphorus and potassium content in the soil.

ACKNOWLEDGEMENTS

The author acknowledge the Department of Agronomy, School of Agricultural Sciences, Malla Reddy University for extending the facilities to conduct this field experiment smoothly. I would like to extend my gratitude to the Research and Development team Sahasra Crop Science for sharing their pearls of wisdom and for financial support during the course of this research.

ETHICAL APPROVAL

The authors declare that all the experiments were conducted according to the current laws of the country in which they were performed.

COMPETING INTERESTS

Authors have declared that no competing interests exist.

REFERENCES

- 1. Mauria S, Gupta NP, Zaidi PH, Singh NN. Maize research in India-Progress and future challenges. Indian Farming. 1998; 48(1):37-41.
- 2. Ghosh D, Brahmachari K, Brestic M, Ondrisik P, Hossain A, Skalicky M. Integrated weed and nutrient management improve yield, nutrient uptake and economics of maize in the rice maize cropping system of eastern India. Agronomy. 2020;10:1906-1915.
- 3. Walia SS, Kler DS. Effect of organic and inorganic sources of nutrition on growth, macro and micronutrient uptake in maize under maize–wheat sequence. Indian Journal of Ecology. 2010;37:27-29.
- 4. Garima, Pant KS. Effect of integrated nutrient management and tree spacing on production potential of maize (*Zea mays*) under poplar-based agroforestry system. International Journal of Current Microbiology and Applied Sciences. 2018; 6:2692-2697.
- Nirupma Singh, Ambika Rajendran R, Meena Shekhar SL, Jat Ramesh Kumar, Sai Kumar R. Rabi Maize Opportunities Challenges, Directorate of Maize Research, Pusa Campus, New Delhi -110 012, Technical Bulletin. 2012;9:32-42.
- Goldstein AH, Kogers RD, Mead G. Mining by the microbe. Nature Biotechnology. 1993;11:1250-1254.
- Kim KY, Jordan D, McDonald GA. Solubilization of hydroxyapatite by *Enterobacter agglomerans*, phosphate solubilizing bacteria and microbial activity in soil: Effect of carbon sources. Soil Biology Biochemistry. 1997;30:995-1003.
- Okada S. Lactic acid Bacteria for developing a clean environment. Biseibutsu (in Japanese). 1998;4(1):56-70.
 Ashmead HD. Foliar Feeding of Plants with
 - Amino Acid Chelates. Park Ridge, New

Jersey USA: Noyes Publications: S662.5-F65; 1986.

- 10. Elisha P, Rajesh Kumar Sharma, Varma V. Studies on organic acid based biotech nutrients to enhance soil organic carbon (SOC) and grain yield in Maize (*Zea mays*) crop. International Journal of Science Engineering and Advance Technology. 2014;2(10):1-10.
- Reddy SR. Principles of crop production. 2nd Ed. Kalyani Publishers, New Delhi, India. 2004;46.
- 12. Jan MT, Shah P, Hoolinton PA, Khan MJ, Sohail Q. Agriculture research: Design and Analysis, A monograph. Dept. of Agronomy, KP Agric. Uni. Peshawar, Pakistan; 2009.
- 13. Pathak SK, Singh SB, Jha RN, Sharma RP. Effect of nutrient management on nutrient uptake and changes in soil fertility in maize (*Zea mays*)-wheat (*Triticum aestivum*) cropping system. Indian Journal of Agronomy. 2005;50:269-273.
- Abdelhamid MT, Selim EM, El-Ghamry AM. Integrated effects of bio and mineral fertilizers and humic substances on growth, yield and nutrient contents of fertigated cowpea (*Vigna unguiculata* L.) grown on sandy soils. Journal of Agronomy. 2011;10(1):34-39.
- Baral BR, Adhikari P. Effect of Azotobacter on growth and yield of maize. SAARC Journal of Agriculture. 2013;11(2):141-147.

- Meena MD, Tiwari DD, Chaudhari SK, Biswas DR, Narjary B, Meena AL, Meena RB. Effect of biofertilizer and nutrient levels on yield and nutrient uptake by maize (*Zea mays* L.). Annals of Agri-Bio Research. 2013;18(2):176-181.
- Sonawane DA, Goethe RM, Pawar VY, Jadhav AG, Wadile SC. Performance of maize (*Zea mays* L.) under integrated nutrient management. Bioinfolet. 2009;6: 270-280.
- Prasad J, Karmakar S, Kumar R, Mishra B. Influence of integrated nutrient management on yield and soil properties in maize-wheat cropping system in an Alfisol of Jharkhand. Journal of Indian Society of Soil Science. 2011;58:200-204.
- 19. Manjhi RP, Yadav MS, Thakur R. Effect of integrated nutrient management on crop productivity and changes in soil fertility in maize-wheat cropping sequence. Indian Journal of Agronomy. 2014;59:371-376.
- 20. Karki TB, Kumar A, Gautam RC. Influence of integrated nutrient management on growth, yield, content and uptake of nutrient and soil fertility status in maize (*Zea mays*). Indian Journal of Agricultural Sciences. 2005;75:682-685.
- 21. Cheema MA, Farhad W, Saleem MF, Khan HZ, Munir MA, Wahid A, et al. Nitrogen management strategies for sustainable maize production. Crop Environment. 2010;1:49-52.

© 2022 Kumar et al.; This is an Open Access article distributed under the terms of the Creative Commons Attribution License (http://creativecommons.org/licenses/by/4.0), which permits unrestricted use, distribution, and reproduction in any medium, provided the original work is properly cited.

Peer-review history: The peer review history for this paper can be accessed here: https://www.sdiarticle5.com/review-history/88697