

Advances in Research

Volume 25, Issue 4, Page 430-438, 2024; Article no.AIR.120467 ISSN: 2348-0394, NLM ID: 101666096

Applications of Artificial Intelligence in Sericulture

Rubi Sut ^{a*}, Bidisha Kashyap ^a and Toko Naan ^{b++}

^a Department of Sericulture, Assam Agricultural University (AAU), Jorhat, Assam, India. ^b Division of Sericulture, Sher-e-Kashmir University of Agricultural Science and Technology, Jammu, India.

Authors' contributions

This work was carried out in collaboration among all authors. All authors read and approved the final manuscript.

Article Information

DOI: https://doi.org/10.9734/air/2024/v25i41122

Open Peer Review History:

This journal follows the Advanced Open Peer Review policy. Identity of the Reviewers, Editor(s) and additional Reviewers, peer review comments, different versions of the manuscript, comments of the editors, etc are available here: https://www.sdiarticle5.com/review-history/120467

Review Article

Received: 03/06/2024 Accepted: 06/08/2024 Published: 08/08/2024

ABSTRACT

The Sericulture industry is one of the major cottage industries producing higher income with lower input. The industry requires critical inputs like quality seed, quality feed, skilled labour with optimum environmental conditions for smooth running and higher production. Most of these input processes involve only manual assessment of phenotypic traits and are human-centric. In the current environment, producing high-quality silk is crucial to reaching sustainability by 2030. The identification of the barriers preventing the increase of silkworm production is limited by the traditional technique. With the development of artificial intelligence, it is providing many benefits to sectors like sericulture where expert systems are being used to solve many problems like disease and pest, gender classification, changing environmental conditions in both host plant as well as silkworm. For the sericulture industry to thrive amidst a changing world, it must keep pace with evolving challenges. This necessitates emphasizing the integration of intelligent tools. There are various advanced tools like Artificial Intelligence, advanced mechanisations etc. and their use is

++Ph. D. Research Scholar;

*Corresponding author: E-mail: sutrubi97@gmail.com;

Cite as: Sut, Rubi, Bidisha Kashyap, and Toko Naan. 2024. "Applications of Artificial Intelligence in Sericulture". Advances in Research 25 (4):430-38. https://doi.org/10.9734/air/2024/v25i41122.

limited to some extent. As the use of AI is gaining momentum, the sericulture industry is also bound to use them to some extent even though they are not very much popular. This article underscores the importance of leveraging technology for a prosperous future and economy.

Keywords: Artificial Intelligence; voice recognition; image processing; sericulture; pest and disease; gender classification; host plant.

1. INTRODUCTION

The English word "Sericulture" came from the Greek word "Sericos", meaning silk and English word "culture" i.e. rearing, which entails the complete process of cultivating silkworms. growing their food plants, and producing silk [1]. This agro-industry is economically beneficial and integrates various activities that have a profound impact on the economic prosperity of rural areas. Sericulture merges agricultural activities like silkworm rearing and food plant cultivation with industrial methods for silk production, which includes breeding silkworms to obtain eggs and cocoons. In India, sericulture i.e. the rearing of silkworms and subsequent production of silk fiber, has become a promising rural industry. This is attributed to its short gestation period, low initial costs. significant employment opportunities, and high potential for returns on investment. Over the course of time, this industry is evolving to meet the demands of the market, new advances in technology, and concerns for the environment. The raw silk production statistics for the year of 2022-2023 was 36,582 MT while there was an increase in the production statistics for the year of 2023-2024 i.e. 38.913 (Source: CSB, Bengaluru). However, MT currently sericulture has become less about making silk traditionally and more about adopting innovative technologies, ecological methods, and responding to the needs of a worldwide market. Sustainable sericulture is more important than ever as environmental awareness expands.

The industrial process of producing silk is changing these days due to the integration of cutting-edge technologies including cloud computing, big data, artificial intelligence (AI), and the Internet of Things (IoT). In sericulture, production capacity undoubtedly depends on healthy and nutritious food plants which is the primary requirement. Food plant improvement includes proper nutrient management, protection from diseases and pests etc. Here, AI provides one of the most appealing technologies i.e. detection using Machine disease learning algorithms such as Convolutional neural networks and support vector machines which

demonstrate exceptional proficiency in categorizing photos of plants and their leaves to identify visual indications of disease. The manual inspection is time consuming, while human error is one of the limiting factors. Hence, use of AI significantly improves accuracy while reducing time consumption [2]. Use of Deep Learning methods such as CNN in disease and pest detection is also being widely accepted in the field of agriculture [3]. Side by side, availability of healthy seed production is also of top priority. Counting small objects like silkworm eggs manually becomes challenging when they overlap or appear in large numbers, leading to errors and consuming a lot of time. Computer vision is necessary to replace manual methods due to their inaccuracies and inefficiencies [4].

2. ARTIFICIAL INTELLIGENCE

Artificial Intelligence defined by Grewal [5] as "The mechanical simulation system of collecting knowledge and information and processing intelligence of the universe: (collecting and interpreting) and disseminating it to the eligible in the form of actionable intelligence". Simply put, artificial intelligence refers to machines' capacity to emulate human behavior. These machines can think, learn, and act like humans, applying their knowledge in real-time to solve problems. The well-known examples of artificial intelligence are iPhone Siri, amazon Alexa, IBMs Deep Blue, Sophia the humanoid robot etc.

2.1 Machine Learning

Machine learning fundamentally revolves around the idea of learning from experience and examples, forming a subset of artificial intelligence. It employs algorithms and statistical techniques that enable machines to learn from data, generate results based on their training and progressively testing. and improve their performance as they encounter more data and experience. In the same way that a child is taught to walk, talk, run, read, and write, a computer is taught everything to become artificially intelligent through machine learning, language, and commands. Machine learning makes use of several technologies such as

computer vision, robotics, image processing, and symbolic learning. The computer automatically evaluates tens of thousands of samples, generates an algorithm, and then enhances itself through machine learning once it reaches the intended result. Human inputs are required for the machine to learn. The machine is taught by the human that for this specific activity, you should do this and that its output should be what we desire, and then the human leaves the machine to learn automatically from its prior experiences. Therefore, the fundamental data bases and the cycles or processes used to fill these databases into the machines should be reliable, secure, and up to date. The qualities of artificial or machine intelligence include mobility, understanding, forecasting modification. spontaneous decision-making, and constant learning [6].

Al technologies are being used in various fields of agriculture. Machine Learning and AI in agriculture aim to achieve precision farming, minimizing natural resource depletion and waste. They predict weather for optimized fertilizer use and model crops to forecast yield, pest and disease risks, and soil conditions, offering strategic recommendations [7]. Use of drones artificial incorporated with intelligence technologies like thermal, multispectral and hyperspectral sensors is gaining importance as it can acquire vast areas of agricultural land for monitoring various biotic and abiotic factors that will ultimately result in increased productivity while consuming less time and labour [8]. Remote sensing has also become an esteemed tool for farmers as well as agriculturists for health. monitorina crop soil nutrient management, estimate growth & vield index, overall crop management strategies etc. [9].

Issues facing the sericulture industry include preserving humidity and temperature, reducing the number of workers needed to count eggs, and separating sex, among others. Constant counting can cause vertigo, migraines, and eye strain in addition to reducing the precision of the results.In order to overcome these challenges in the field of sericulture today, computer-based approaches such as Artificial Neural Networks (ANN), Single Shot Multibox Detector (SSD), Convolutional Neural Network (CNN), the Internet of Things (IoT), Artificial Intelligence (AI) methodologies, and image processing algorithms must be employed. In the modern sericulture industry, computer-based technologies are significantly more important to reaching tangible

goals. It's also used in the sericulture industry for counting, identifying, and classifying fruits, flowers, leaves, sicknesses, and silkworm eggs, among other things. In the past, researchers have used deep learning (VGG16, ResNet50, and Inception V3), machine learning (ANN, CNN, Fast CNN, Faster CNN, SSD, Yolo V3, KNN, SVM), and image processing (Violo) techniques to efficiently count, detect, and classify silkworm eggs at low cost. This is because early detection of unhealthy and healthy silkworm eggs leads to an estimated profit.An Agritech start-up in Bengaluru is connecting the entire silk industry supply chain with digital technologies, enabling sericulture farmers to get better prices for their produce and guaranteeing the guality of cocoons and yarn for reelers, weavers, and retailers.A of techniques, such range as human approaches, artificial neural networks (ANN), the internet of things (IOT), artificial intelligence (AI), and image processing algorithms, are used to count silkworm eggs [10,11].

3. ARTIFICIAL INTELLIGENCE IN SERICULTURE

The world silk industry is gaining importance day by day due to the high demand of silk in the market. Silk is a natural protein fiber which are produced by many insects but the main commercial silk is produced by 4 species of insect under order lepidoptera and they are <u>Bombyx mori</u> (mulberry), <u>Samia ricini</u> (eri), <u>Antheraea assamensis</u> (muga), <u>Antheraea</u> <u>mylitta</u> and <u>Antheraea proylei</u> (tasar). The silkworm has 4 life stages viz. egg, larva, pupa and adult, each stage being equally important for a better commercial outcome.

The sericulture comprises two parts, one is host plant production and the other is silkworm rearing, both are interdependent. Development in both the sectors equally will bring better results to the industry and application of artificial intelligence is now showing the potential of how far the development can go in future. Here in this paper, some of the very few applications of artificial intelligence are discussed in a brief manner.

3.1 Artificial Intelligence in Host Plant Production

Out of the four life stages of silkworm, the larval stage is the feeding stage that feeds on the host plants and based on host plant the silkworms are classified into monophagous i.e., mulberry and

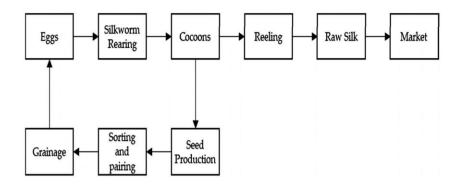


Fig. 1. Silkworm commercial process flow diagram [12]

polyphagous i.e., eri, muga and tasar. Quality and quantity of feeds the silkworm gets during its larval period greatly influence the silkworm growth and development, their health and also the production of quality and quantity of silk which is the final product.

Prediction of crop yield by observing the nutritional data of the soil can be achieved by using artificial intelligence techniques. Using machine learning models like regression models, the nutritional data of soil can be computed with which the leaf yield of a host plant can be predicted, which in turn provides a farmer with better plans for future rearing of silkworms. Experimentation on soil samples for different soil parameter data like soil macro and micronutrients, soil pH and electrical conductivity, organic carbon content etc. which greatly affects the plant growth, was conducted through an AI model consisting 3 regression model viz. Multiple Linear Regression, Ridge Regression and Random Forest Regression. Such AI models can predict the yield which improves the rearing efficiency [13].

Disease is another biotic factor influencing the yield of a crop by infesting the crops causing crop failure. Diseases like leaf spot, leaf rust, mildew, leaf and root rot, leaf blast, seedling and leaf blight etc. are some of the few diseases commonly seen in host plant fields. To identify expert observation such diseases. and continuous monitoring is required with a team of experts which is not always possible for farmers. Hence automatic disease detection by expert systems comes in use in such cases which provides more accuracy compared to traditional systems. AI models based on image processing like Convolutional Neural Network is one of the most successful models that helps in accurate disease recognition where the image with

diseased leaf is fed to the model and the different layers of the neural network system will work on that image layer by layer to properly identify the disease attacking the leaves. It can help provide the farmers knowledge about the type of disease infesting their crops [14].

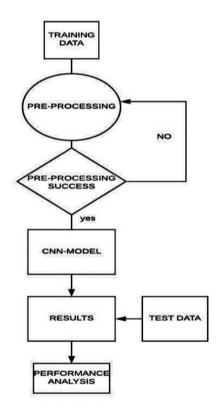


Fig. 2. Proposed system architecture [14]

Expert systems for detection of disease symptoms, spread of disease and even knowledge about favorable conditions for disease and images of diseases, are being developed. The user can ask any query and the system will draw conclusions from the knowledge base which is obtainable from books, magazines, knowledgeable persons etc. and display the conclusion to the user [15]. Another example of an AI model based on image processing is a model designed with You Only Look Once (YOLO) algorithm that can effectively classify leaf diseases and detect the disease for further treatment [16]. Controlling the disease at an early stage is very much essential for achieving higher productivity which also requires skilled detection.

Similar approach was implemented to detect mulberry plant and silkworm disease, where technologies like CNN, K-means clustering and GLCM were being utilized for sophisticated, accurate and reliable disease detection. This method also aimed for providing literature upon detection of diseases and additionally provides recommended measures for early prevention and spread of the disease [17].

3.2 Artificial Intelligence in Silkworm Seed Production

Silkworm seeds can be hibernating or nonhibernating, sensitive to light and vibration. Some of the crucial information about eggs like date of oviposition, probable date of hatching, hibernating or non-hibernating, free from any disease or not are mandatory to provide along with the eggs being transported for proper planning for rearing. Sometimes, the eggs are induced with hibernation artificially or break the hibernation artificially for the rearing to coincide with availability of feeding.

For these to achieve, artificial intelligence helps obtain the developmental stage of the embryo in a non-destructive manner. Experimentations regarding recognition of the developmental stages of an embryo inside egg shell was done using terahertz imaging technology, where the terahertz images from 8 days prior to hatching are fused with optical images of same duration to get accurate results of the developmental stage of the embryo. This model not only resulted in THz images but also less time consuming with high recognition accuracy [18]. This helps in predicting date and time of hatching, hibernation period, initiation and termination period of hibernation etc.

A method was suggested to detect, count, and classify silkworm eggs using modern computer vision techniques like Image processing, Machine learning, and Deep learning. Image processing algorithms such as SSD, RCNN, and Yolo v3 were utilized, along with Machine learning methods like ANN, KNN, and SVM, and Deep learning models such as VGG16, ResNet50, and InceptionV3. The method is structured into four main steps: input images, preprocessing, segmentation, and counting [19].

3.3 Artificial Intelligence in Silkworm Rearing

Out of the four stages in the silkworm life cycle, the larval stage is the feeding stage. The quality and quantity of cocoon or silk production depends largely on this larval stage. This larval stage is the most vulnerable stage to any pest or disease attack and also the most sensitive stage to any fluctuation in ideal environmental conditions.

Therefore, it is important to prioritizemaintaining optimal environmental conditions to enhance productivity. Achieving and sustaining these conditions can be facilitated through an Alpowered automated smart sericulture facility. This facility integrates advanced monitoring systems and sensors to promptly detect any deviations from the optimal rearing environment and automatically take corrective actions to restore it [20].

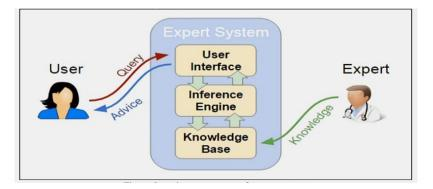


Fig 3. Main components of expert system [15]

Sut et al.; Adv. Res., vol. 25, no. 4, pp. 430-438, 2024; Article no.AIR.120467

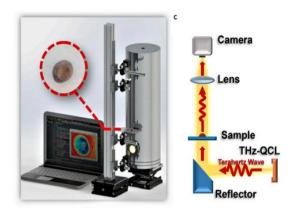


Fig. 4. THz QCL video imaging system [16]

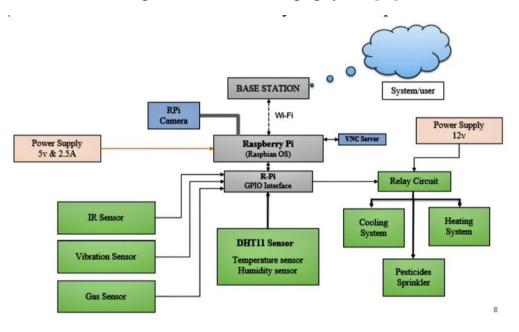


Fig. 5. The automated smart sericulture plant system architecture [20]

Environmental factors strongly influence disease incidence in silkworms, causing significant threats like flacherie, grasserie, muscardine, and pebrine. These diseases can devastate sericulture, leading to crop losses. Optimal environmental conditions are crucial for larval growth. To mitigate such risks, early disease warning systems utilizing AI can predict outbreaks by analyzing environmental variables. In 2021, a mobile-based system developed by North Eastern Space Applications Centre and CMERTI provided early warnings for flacherie in Muga silkworms, using temperature, humidity, and anthropogenic data to help farmers take timely precautions [21].

In addition to diseases, pests pose a significant threat to sericulture, leading to substantial crop and economic losses. Pests such as ants, uzi fly, and dermestid beetles attack silkworms, often resulting in their death and reduced harvest yields. Continuous surveillance of pests is challenging through manual methods but can be effectively managed using artificial intelligence. AI models equipped with deep-learning algorithms such as Inception ResNet, Inception-V3, VGG-16, and VGG-19 can be trained to detect invasive species in rearing houses, enabling consistent monitoring [22].

3.4 Artificial Intelligence in Silkworm Gender Classification

Silkworm gender can be visually classified during larval, pupal, and adult stages. Certain sexspecific traits, like color variations in eggs, larvae, and pupae, exist but have not been commercially utilized in India for various reasons.

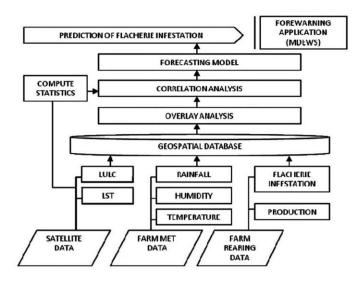


Fig. 6. Disease forecasting system methodology flow chart [21]

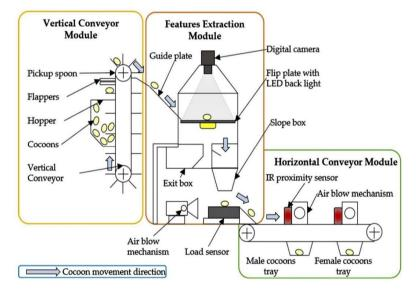


Fig. 7. Schematic diagram of cocoon separating machine [12]

Gender classification is crucial in sericulture for breeding and silk production. Male silkworms are typically preferred for commercial silk production due to their higher silk content per cocoon and lower leaf consumption compared to females. This distinction is essential for optimizing silk production and managing resources effectively.

There are two ways of classification of gender viz. destructive and non-destructive way. Gender classification of pupae traditionally requires skilled visual observation without damaging the cocoon, which is crucial since silk is the final product. Destroying cocoons for gender identification isn't economically feasible. The classical method relies on the size difference as females are generally larger, but it has limitations. Hence, Al-based approach uses image processing and load sensors to nondestructively classify pupae by visually comparing cocoons and considering their weight, effectively separating male and female cocoons [12]. X-ray imaging offers a non-destructive method for cocoon gender separation. Using an Al-based system, it compares the shape features of the pupa inside the cocoon with computed shape features of both male and female pupae and cocoons. This process classifies the gender without the need to cut open the cocoon [23]. Such systems can easily identify the sex with higher accuracy using less time and labour which is the main aim for using artificial intelligence i.e., less time and labour consuming.

Sorting of cocoons is another important step in sericulture industry as good quality cocoons ensure higher productivity as well as better fecundity. Traditionally, this process is done by persons experienced based on visual examination that is having many drawbacks, of which time consumption & inaccuracy is at top. Sorting of cocoons with the help of Machine Learning methods comes handy in such cases. Use of imaging algorithms, sensors and AI models to detect shape, size and defectiveness of cocoon is the smartest way to overcome the drawbacks as well as getting efficient results [24-27].

4. CONCLUSION

Here, we concluded that in order to produce high-quality silk filament, it becomes essential to constantly track silkworms at every stage of their development. If not, many diseases may arise that are not even visible or observable because they do not exhibit any symptoms; instead, they stop the silkworms' life cycle, growth, and development, and are only discovered after a worm dies among the population of silkworms in the raised tray. The main aim of artificial intelligence is to reduce time and labour with higher accuracy in decision making. If suitably developed and implemented, it has the capability to revolutionize the world. Artificial Neural Networks, the Internet of Things, Artificial Intelligence approaches, and Image Processing Algorithms are just a few examples of the computer-based technological interventions that ensure the safe and healthy growth of the silk worms with modulated temperature control, disease detection, and protection. As artificial intelligence has shown how far its potentiality lies in the future, it will certainly help the sericulture to grow to a whole new level while coping up with the challenges to survive and flourish in the future.

DISCLAIMER (ARTIFICIAL INTELLIGENCE)

Author(s) hereby declare that NO generative AI technologies such as Large Language Models (ChatGPT, COPILOT, etc) and text-to-image generators have been used during writing or editing of manuscripts.

COMPETING INTERESTS

Authors have declared that no competing interests exist.

REFERENCES

- Choudhari SD, Perke DS, Talekar VS. 1. Constraints and Suggestions of Sericulture Production Parbhani in District. International Journal of Current Microbioloav and Applied Sciences. 2020;11: 774-779.
- 2. Vijayreddy D. Cultivating Crop Health in the Digital Era: Harnessing AI for Plant Pathology. Agri Tech Today. 2023;1(9): 33-35.
- 3. Liu J, Wang X. Plant diseases and pests' detection based on deep learning: A review. Plant Methods. 2021;17: 1-18.
- Pathan SS, Harale AD. Silkworm egg counting system using image processing algorithm - A review. International Research Journal of Engineering and Technology. 2016;03(06): 2709-2712.
- 5. Grewal DS. A critical conceptual analysis of definitions of artificial intelligence as applicable to computer engineering. IOSR Journal of Computer Engineering. 2014; 16(2): 09-13.
- 6. Mohammed Z. Artificial intelligence, definition, ethics and standards. Electronics and communications: Law, standard and practice. 2019;1-10
- Pal P, Singh D, Singh R, Gehlot A, Akram SV. Role of artificial intelligence, machine learning, deep learning for sericulture: A technological perspective. International Conference on Artificial Intelligence and Smart Communication (AISC), Greater Noida, India. 2023;352-356.
- Slimani H, Mhamdi JE, Jilbab A. Drone-Assisted Plant Disease Identification Using Artificial Intelligence: A Critical Review. International Journal of Computing and Digital Systems. 2023;14(01):10441-10454.
- Reddy MB, Vijayreddy D. Recent applications of remote sensing in agriculture-A review. Journal of Agriculture Biotechnology & Applied Sciences. 2023; 01(01):28-35.
- 10. Ngo TD, Bui TT, Pham TM, Thai HT, Nguyen GL, Nguyen TN. Image deconvolution for optical small satellite with deep learning and real-time GPU acceleration. Journal of Real-Time Image Processing. 2021;18(5):1697-1710.
- 11. Prathan S, Auephanwiriyakul S, Theera-Umpon N, Marukatat S. Image-based silkworm egg classification and counting using counting neural network.

Proceedings of the 3rd International Conference on Machine Learning and Soft Computing. 2019;21-26.

- Raj ANJ, Sundaram R, Mahesh VGV, Zhuang Z, Simeone A. A Multi-sensor system for silkworm cocoon gender classification via image processing and support vector machine. Sensors. 2019;19.
- 13. Srikantaiah KC, Deeksha A. Mulberry leaf yield prediction using machine learning techniques. Atlantis Highlights in Computer Sciences. 2021;04: 393-398.
- Hema DD, Dey S, Krishabh, Saha A. Mulberry Leaf Disease Detection using Deep Learning. International Journal of Engineering and Advanced Technology. 2019;09(01): 3366-3371.
- Salman FM, Naser SSA. Expert System for Castor Disease and Diagnosis. International Journal of Engineering and Information Systems. 2019;03(03): 1-10
- Reddy MP, Deeksha A. Mulberry leaf disease detection using YOLO. International Journal of Advance Research, Ideas and Innovations in Technology. 2021;07(03):1816-1821.
- 17. Santosh KC, Manoj PJ, Alur DJ, Nithish SM, Hitesh GP. Artificial Intelligence Driven Silkworm and Mulberry Plant Disease Detection with Smart Prevention Recommendations. International Journal of Advances in Engineering and Management. 2024;06(04): 406-412.
- Xiong H, Cai J, Zhang W, Hu J, Deng Y, Miao J, Tan Z, Li H, Cao J, Wu X. Deep learning enhanced terahertz imaging of silkworm eggs development. iScience. 2021;24.
- 19. Pavitra HV, Raghavendra CG. An overview on detection, counting and categorization of silkworm eggs using image analysis approach. Global Transitions Proceedings. 2022;03: 285-288.
- 20. Nithin HV, Naikwadi MB, Meghana GH, Jyothi BK, Kamala Priya VL. Automated

smart sericulture plant: An lot & ai based system approach. International Research Journal of Modernization in Engineering Technology and Science. 2021;03(07): 781-785.

- Goswami J, Gogoi DK, Rashid N, Handique BK, Subrahmanyam G, Bora PP, Das R, Raju PLN. Development of a Muga disease early warning system – a mobilebased service for seri farmers. Current Science. 2021;121(10): 1328-1334.
- 22. Pramodh BR, Thippesha D. Deep learningbased pest surveillance system for sericulture. Journal of Research in Engineering and Applied Sciences. 2022;07(01): 277-280.
- 23. Thomas S, Thomas J. Non-destructive silkworm pupa gender classification with X-ray images using ensemble learning. Artificial Intelligence in Agriculture. 2022;06: 100-110.
- Vasta S, Figorilli S, Ortenzi L, Violino S, Costa C, Moscovini L, Tocci F, Pallottino F, Assirelli A, Saviane A, Cappellozza S. Automated prototype for bombyx mori cocoon sorting attempts to improve silk quality and production efficiency through multi-step approach and machine learning algorithms. Sensors. 2023; 23(868): 1-14.
- 25. CSB, Bengaluru. Available:https://csb.gov.in/wpcontent/uploads/2024/07/Raw-Silk-Production-Statistics-1.pdf
- Guzman AL. Making AI safe for humans: A conversation with Siri. In RW Gehl, M Bakardjieva (Eds.), Socialbots and their friends: Digital media and the automation of sociality. 2017;69-85.
- Toosi A, Bottino A, Saboury B, Siegel E, Rahmim A. A brief history of ai: How to prevent another winter. PET Clinics. 2021;16(04): 449-469.

Disclaimer/Publisher's Note: The statements, opinions and data contained in all publications are solely those of the individual author(s) and contributor(s) and not of the publisher and/or the editor(s). This publisher and/or the editor(s) disclaim responsibility for any injury to people or property resulting from any ideas, methods, instructions or products referred to in the content.

© Copyright (2024): Author(s). The licensee is the journal publisher. This is an Open Access article distributed under the terms of the Creative Commons Attribution License (http://creativecommons.org/licenses/by/4.0), which permits unrestricted use, distribution, and reproduction in any medium, provided the original work is properly cited.

Peer-review history: The peer review history for this paper can be accessed here: https://www.sdiarticle5.com/review-history/120467